

Life Safety Inspections Preparation Guide

Office of Licensing and Regulation 602-255-2801

LSIQuestions@azdcs.gov

Table of Contents

Life Safety Inspection Overview/Background	
Welcome Message	
Purpose of Inspection	
What to Expect	
Use of this Guide	
When and How is a Life Safety Inspection Scheduled	5-6
Areas Inspected & Standards (All Residents)	7
General Condition and Cleanliness (R21-8-104).	
Safeguarding of Hazards (R21-8-105).	
Storage of Medication (R21-8-108).	
Safe Appliances (R21-8-109).	
Electrical Safety (R21-8-110)	
Water and Plumbing Requirements (R21-8-111).	
Fire Safety and Evacuation Plan Requirements (R21-8-112)	
Areas Inspected & Standards (If Applicable)	25
Weapons and Firearms (R21-8-106).	
Animals (R21-8-107)	
Fire Safety and Evacuation Plan Requirements (R21-8-112)	
Pool Safety (R21-8-113).	
Areas Inspected & Standards (Child Welfare / Group Foster Homes)	
Weapons and Firearms (R21-8-106).	
Storage of Medication (R21-8-108).	
Definitions	
Emergency Evacuation Plan & Emergency Phone Numbers	
Emergency Evacuation Plan Review Log	
Emergency Evacuation Drill Log	
Home Evaluation	40
LSI Quick Reference Sheets	41-42
EOE/ADA/GINA Disclosure	43

Welcome Message

On behalf of the Department of Child Safety, Office of Licensing and Regulation, thank you for entering the process to become a licensed Foster Parent. We know each of you have entered into this endeavor for personal reasons to join us in giving children in DCS custody the safe and caring environment they require to grow and mature into successful adults. There are several steps to being granted a license to provide foster care. One of them is the Life Safety Inspection of your residence. We have compiled this Preparation Guide for you to use in preparation for this process. Once again, thank you for your assistance in this important mission.

Purpose of the Life Safety Inspection

The Life Safety Inspection (LSI) is a vital part of the licensing process. The children that come into the care and custody of the The Department of Child Safety (DCS) have done so due to varying circumstances. Some have entered into our care due to abusive situations and others due to neglect. It is no light matter to remove children from the custody of established family members or guardians. However, when we are required to do so, we have to guarantee the situation they are placed into is safe. Over the years there have been numerous areas that have been identified as common safety hazards that need to be guarded against. Over time these have been codified and incorporated in to Arizona Administrative Code Rule 21, Chapter 8, Article 1.

Many times, prospective foster parents wonder why these need to be done or why we inspect to the level that we do. Other prospective foster parents feel these inspections are unnecessary because they have successfully raised children of their own and never had any issues. We understand your confusion and feelings that maybe we are being overly restrictive. To alleviate those feelings, let us clarify why we do the things we do. As touched upon earlier, the children that come into our custody have wide ranging environmental conditions. For example; some may never have been exposed to a pool, and therefore never had pool safety ingrained into their lifestyle. Many of these children also have pre-existing behavioral and cognitive challenges that may impact the safety of their environment. Due to these factors, we have to come together as a team to make sure the residential environment they enter is as safe as possible to prevent them from inadvertently injuring themselves.

Please keep in mind, you may have not encountered any problems with the children you raised, because you raised them from birth, or during their formative years and they learned safety around certain items

and under certain conditions. The children you will be caring for may have not had those learning experiences. Therefore, we must ensure the opportunities for injury due to environmental conditions are mitigated as much as possible.

In closing, if you have biological children or young relatives, imagine if they needed to reside with a stranger due to a family emergency, how in depth would you want an inspection of that residence to be? That is the same standard we are utilizing.

What to Expect

Prior to a member of DCS-OLR coming to your residence to conduct the formal Life Safety Inspection (LSI), a member of your licensing agency should conduct a pre-inspection and give guidance on how to remedy any deficiencies. Once you have passed the pre-inspection you will be scheduled to have the formal LSI conducted by a DCS-OLR inspector.

This inspection will be conducted on your "premises" which is defined as: "the home; and the property surrounding the home that is owned, leased, or controlled by the provider."

During this inspection, ALL areas of the premises in which a child in out of home care resides, or may have access to, which includes; all dwellings on the premises, including sheds, mobile homes, trailers, cottages, any other buildings located on the property, and yard will be examined. Please remember, this is not done to invade your privacy, but to ensure the safe living condition for the children in your home.

Prior to either of the inspections (Pre or Formal) review this guide to prepare for them and ensure compliance with the areas inspected. Do not assume if you live in an apartment or have a private residence that was recently constructed that they will automatically pass the LSI without preparation. Your apartment or private residence may be compliant with local city or building code; however, LSI standards are higher in many areas.

By reviewing this guide and being within the listed standards prior to DCS-OLR conducting the formal inspection you will prevent potentially extending the time frame for the licensing process due to re-inspection for non-compliance.

Formal inspections are conducted by DCS-OLR during the following circumstances: at initial licensure, every two (2) years for license renewal, if you relocate, remodel your residence, and for license reinstatement.

Use of this Guide

You will find this guide divided into areas which apply to ALL homes; and areas that only apply if certain conditions are present on the premise. Such as weapons, firearms, or pools. Please take the time to review these and make sure you are in compliance. If you have any questions, please contact either your licensing agency or the DCS-OLR LSI Unit at <u>LSIQuestions@AZDCS.gov</u>.

When and how is a Life Safety Inspection Scheduled?

There are two ways that a Life Safety Inspection is scheduled. The Licensing Agency that you are working with sends these requests to OLR after verifying you are ready to move forward. All renewal inspections, initial inspections, and relocation inspection are requested using the Department's electronic database, a web-based application for licensing by OLR. The second method is by a special request form. Special requests would include an inspection for major remodeling or construction on a licensed home, to verify compliance for a pool enclosure or the addition of a new pool on a licensed home, a re-inspection required to be completed by OLR, and pool enclosure consultations. Special requests are only sent to the Life Safety Inspection Unit by licensing agencies.

When a request is made in the Department's electronic database, by the licensing agency, an automatic email is generated and sent to the assigned licensing specialist linked to the family in the Department's electronic database and the email address, if applicable, that is listed in the Department's electronic database for your family. The email provides instruction on how to notify the Life Safety Inspection Unit of scheduling preferences. This first email is not a scheduling email, it is only a notification that a request was made.

The family will not receive another email from the Life Safety Inspection Unit until a target date has been set for the inspection to occur. Emails are sent from <u>LSIQuestions@AZDCS.gov</u> and sent to the applicant and the assigned licensing specialist. The subject line will be Life Safety Inspection Scheduling. Please keep an eye on your junk email folder to ensure receipt of the scheduling email. The Life Safety Inspection Unit will provide a date and up to a four hour arrival window for your

inspection. Due to various factors the day and time of the inspection may differ from preferences sent in.

There are several rules that apply to when a Life safety Inspection must be completed. OLR is required to inspect before an initial license is issued, within three months prior to the renewal date of a license, and before an amended license is issued for a new location. In addition OLR would inspect any significant structural modification or remodeling project including the addition of a new pool. All inspections will be requested by your licensing agency or scheduled directly by OLR based on the expiration date of your license.

Areas Inspected & Standards

Areas that apply to <u>ALL</u>

Residences

(#1-53)

General Condition and Cleanliness (R21-8-104)

1. Y 🗆 N 🗆 Interior clean, sanitary and disinfected to prevent/minimize/control illness

- Pet hair clumps
- Choking hazards
- Debris
- Dirty dishes, excess of 1 day
- Tubs, sinks, toilets, and showers free from excessive build-up
- Urine, feces, smoke, or other noxious smell

2. $Y \square N \square$ Home/premises is clean to the degree that the condition does not constitute a hazard

- Rotting food
- Stale or accumulated urine or feces
- Mold

3. Y \square N \square Home/premises in good repair and free from damage that poses a hazard

- Broken glass
- Rusted surfaces
- Jagged edged surfaces
- Sharp surfaces
- Broken items do not pose a hazard

"Operative or inoperative but fractured or damaged and no longer functions as intended"

- Furniture
- Appliances including but not limited to Refrigerators, Freezers, Stoves, Small appliances
- Fixtures including but not limited to sinks, tubs, showers, toilets, faucets
- Equipment including but not limited to RV's, automobiles, trucks, boats, farm equipment

• Protruding nails

Holes in walls


Holes in ceiling

Holes in floors



4. $Y \square N \square$ Play areas and therapy equipment are stable and in good repair

- Area or equipment do not constitute a hazard
- Trampoline pads have no rips, tears, patches, excessive wear, deterioration, and no uncovered springs
- All therapy and play equipment functioning and not "broken"




5. $Y \square N \square N/A \square$ Swing sets are securely anchored to the ground

• No leg leaves the ground when swing is in use and anchor can be verified

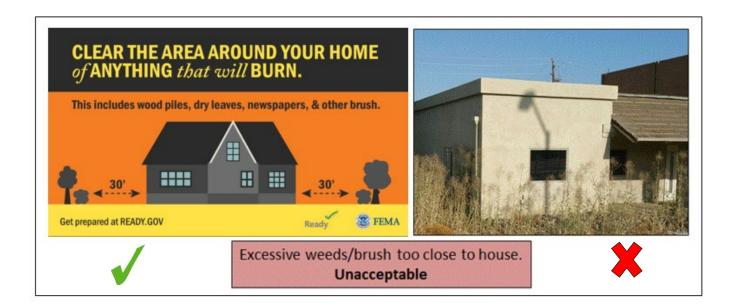


- 6. $Y \square N \square$ Garbage is removed from the premises at least once each week
- 7. Y 🗆 N 🗅 Premises and play areas are free from insect and/or rodent infestation
 - Bedbugs
 - Ants
 - Bees/Wasps/Hornets
 - Flies
 - Maggots

- Roaches
- Lice
- Mosquitos
- Termites
- Mice/Rats



- 8. Y 🗆 N 🗆 Excessive weeds/brush that pose a hazard are trimmed or removed
 - Wildland grasses, weeds, desert scrub, shrubs with grass understory must be removed 30' from the structure per USDA Forest Service (<u>www.FS.USDA.gov</u>)




Safeguarding of Hazards (R21-8-105) 9. $Y \square N \square$ Highly toxic substances are in locked storage (substances that can cause serious bodily harm or death if improperly used) Example Hazard Statements may include: • Fatal if swallowed Danger • Toxic if Swallowed Poison • Harmful if swallowed Highly flammable liquid • •

May be harmful if • swallowed

and vapor

* Locked storage does not include a room used for alternate purposes (ex: laundry room, garage, bedroom, clothing closet, pantry, bathroom, etc.)



- 10. Y □ N □ Household cleaning supplies that are not intended for ingestion, but generally will not cause serious bodily harm or death if improperly used are safeguarded. Safeguarded could mean placed out of reach or locked. Example of safeguarded label statements may include:
 - Warning
 - Caution
 - Keep Away from Children

11. $Y \square N \square$ Substances containing alcohol are safeguarded

• Safeguarding of alcohol will vary depending on age of placements. Please work with your licensing agency to determine appropriate safeguards in your home.

12. Y \square N \square Access to grooming supplies not restricted (per case plan)

• Includes toothpaste, hand soap shampoo, menstrual products, and deodorant.

13. Y 🗆 N 🗆 Ramps/bathtubs/showers have slip-resistant surfaces

- Textured shower / tub bottom
- Decals or textured strips

- Grouted tile
- Non-slip mats

14. Y 🗆 N 🗆 N/A 🗆 Handrails/grab-bars are securely attached and stationary

• Shower stalls

• Porch / deck railings

• Staircase

15. Y 🗆 N 🗆 N/A 🗆 Skirting is intact around the base of the mobile home

• All openings must be securely covered. Items propped to cover openings are not accepted.



16. Y 🗆 N 🗆 First Aid *supplies* are maintained – an instruction book is *recommended*.

*A standard first aid kit purchased from a store or pharmacy typically consists of the following items with the exception of anti-itch ointment and an elastic roller bandage.

- Adhesive bandages (assorted)
- Adhesive tape (cloth, paper, foam, or self-adherent wrap)
- Antibiotic ointment (locked) anti-itch ointment (locked)
- Non-latex gloves
- Cold compress (instant or in the freezer)
- Elastic roller bandage (ACE)
- Sterile gauze pads
- Antiseptic wipes (Alcohol prep pads)
- Absorbent compress dressings (Examples: Combine Dressing, non-stick pads, surgical dressings, trauma pads, etc.)



*OLR recommends a water temperature of 120 degrees Fahrenheit or below. The inspector will measure the water temperature and inform the family if higher than the recommended limit noting this on the form being left with you.

Storage of Medication (R21-8-108)

17. $Y \square N \square$ Medication is maintained in securely fastened and <u>locked</u> storage*

- Prescription (All prescribed medication)
- Over the counter remedies
- Vitamins (liquid, gummy, and tablet form)
- Essential oils
- Ointments
- Sprays and rinses
- Antacids
- Fiber supplements

*Locked storage does not include a room used for alternate purposes (ex: laundry room, garage, bedroom, clothing closet, pantry, bathroom, etc.)





18. Y \square N \square N/A \square **Refrigerated medication** is in <u>locked storage</u> and does not prevent a child's access to food in the refrigerator

• Medication includes all prescription, over the counter remedies, vitamins (liquid, gummy, and tablet form), essential oils, ointments, sprays and rinses, antacids, etc.



19. Y \square N \square N/A \square Medication that may be accessed by a foster child per case plan are safeguarded (verification may be required)

• Example: Foster child is required to take prescriptions as detailed in case plan. Medication would still be required to be locked, preventing access to other children in the home. Child could have their own lockbox with key or combination which would restrict access to the other children in the home yet allow the specified medication to be accessible to them

20. Y 🗆 N 🗆 N/A 🗆 Medication which must be readily and immediately accessible is safeguarded


- Asthma inhaler (primary inhaler only)
- Auto-injector such as an Epi-Pen



	Safe Appliances (R21-8-109)
21. Y □ N □	Safe and functioning appliances are available for food refrigeration and cooking
•	Perishable food items are stored in a functioning refrigerator at or below 41° Fahrenheit
•	An outdoor cooking appliance that uses charcoal or gas is not used indoors
22. Y □ N □	Electrical lighting sufficient to perform normal activities is available in bedrooms and living areas
23. Y 🗆 N 🗆	Light sockets are equipped with light bulbs or securely covered
24. Y □ N □	Adequate heating/cooling/ventilation is available in bedrooms and living areas
•	Temperatures outside of the range of 65 degrees and 85 degrees may indicate an issue with heating and cooling systems in the home.
25. Y □ N □	At least one operational telephone is available on the premises
•	Cell Phone
•	Digital Phone including VoIP
•	Land Line
26. Y □ N □ N	N/A All clothes dryers are safely vented with a non-flammable vent hose
•	Plastic vent hoses are not accepted
27. Y □ N □ N	N/A D Portable heaters (Space heaters) meet all safety requirements
•	Electric only
•	Not primary heat source
•	Not used in bedrooms
•	UL* approved
•	Equipped with a tip-over shut-off switch
•	Protective covering to keep hands and objects away from heating element
•	Placed at least 3' from curtains, paper, furniture, and any flammable object when in use.

28. Y 🗆 N 🗆 N/A 🗆 A carbon-monoxide detector-alarm is properly located according to manufacturer's instructions and functioning on each level of the premises that has an appliance or heating device using combustible

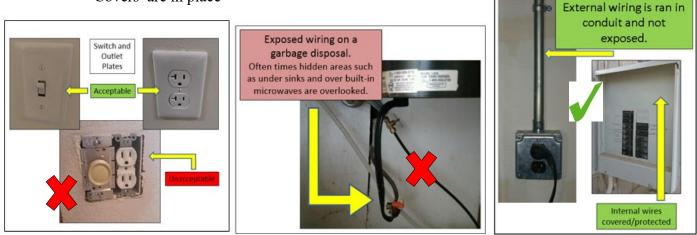
- Fireplaces (gas, coal, and wood burning)
- Wood stoves
- Gas stoves / ranges
- Gas hot water heater
- Gas dryer
- Gas heat



Electrical Safety (R21-8-110)


29. Y 🗆 N 🗆 Electrical panels and outlets are in good repair

- No wiring is exposed
- Covers are in place



30. Y \square N \square <u>Extension cords</u> are <u>not used</u> on a <u>permanent basis</u>

- Includes all extension cords on property (inside home, outside home, garages, tool sheds, barns, workshops)
- Non-permanent basis is defined <u>as less than 90 days</u> (ex: Holiday decorations)



31. Y 🗆 N 🗆 Major appliances are plugged directly into grounded outlets

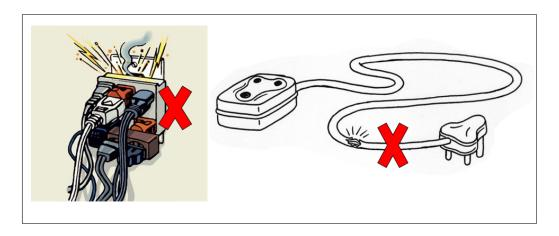
- Refrigerators / Freezers
- Dishwasher
- Stove / Oven

- Washer / Dryer
- Microwave
- Furnace/Air handler

32. Y □ N □ Mid-sized appliances are plugged directly into grounded outlets or into a power strip/surge protector which is plugged into a grounded outlet

- Computer equipment, televisions, stereo equipment
- **33.** Y \square N \square All electrical cords are in good condition/repair
 - No broken or frayed cords

34. Y 🗆 N 🗆 Electrical outlets are not overloaded



Water and Plumbing Requirements (R21-8-111)

35. Y □ N □ A continuous source of safe drinking water is available If home uses a non-municipal water source including private well water or another source of water see #38 for requirements

36. Y \square N \square Sewage disposal is functioning

- No back-up evident in bathroom, under sinks or in bathtub/shower
- No leakage from the ground if using a septic tank/cesspool
- **37.** Y □ N □ One working toilet, wash basin, and shower or tub is available for every 7 persons living in the home (including foster children, persons living in the home and persons receiving care in the home)

38. Y □ N □ N/A □ If home uses a non-municipal water source including private well water or another source of water:

- The provider supplies a written water analysis report, showing the water is within acceptable state and federal standards for drinking water for the age of the children in care, including the date testing was completed (testing date must be within 12 months from the date of the inspection). The report includes results of testing for:
 - Arsenic
 - Lead
 - Copper
 - Total Coliform Bacteria
 - Nitrates
- The analysis and report were obtained from a laboratory certified by the Arizona Department of Health Services as part of the initial licensing process and before each renewal
- For assistance with locating a certified laboratory go to <u>www.azdhs.gov</u>



Fire Safety and Evacuation Plan Requirements (R21-8-112)

- **39.** Y □ N □ Premises is free from obvious fire hazards
- 40. Y \square N \square Heating equipment is equipped with appropriate safeguards and maintained as recommended by manufacturer
 - including required installation clearances
- 41. Y 🗆 N 🗆 Flammables and combustibles are more than <u>3'</u> from <u>water heaters</u>, portable heaters, fireplaces, and woodstoves.
 - All items must be cleared within a 3' parameter of the hot water heater and tankless systems
 - Applies to both gas and electric hot water heaters.




Exceptions of items placed within 3' would include...

- * Appliances (refrigerator, washer, dryer, freezer)
- * Water softener
- * Metal cabinets (no exposed flammable materials)
- * Household building materials (walls, doors, ceilings)

(required installation clearances must apply)

42. Y □ N □ A Working fire extinguisher with a rating of <u>at least 2A 10BC</u> is available in the kitchen area

- Must be "full" or within the green zone
- Replace when gauge falls into the "Recharge" or "Empty" zone



43. Y 🗆 N 🗆 N/A 🗆 A working fire extinguisher with a rating of <u>at least 2A 10BC</u> is on each level of a multi-level home

- Tri level homes must have a working fire extinguisher with a rating of at least 2A10BC on each level regardless of separation between floors
- Usable rooms above garages, usable attic spaces, and basements are considered levels in a home

44. Y □ N □ N/A □ At least one working UL* approved smoke detector is installed on each level of a multi-level home

- Two story and Tri level homes must have a working smoke detector on each level regardless of separation between floors in the living/program area
- If a living/program area is not present on a level in the home installation of the smoke detector in the hallway will be accepted
- Usable rooms above garages, usable attic spaces, and basements are considered levels in a home

*UL Underwriters Laboratories (A nonprofit safety testing organization)

45. Y □ N □ At least one working UL* approved smoke detector is installed in each living area

- All smoke detectors in the home will be verified "tested" during the inspection
- A smoke detector placed in the hallway is not sufficient to meet the requirements
- Areas to install would be living room, family room, den or media room, game room, etc. A room frequently utilized by members of the home for daily use.

*UL Underwriters Laboratories (A nonprofit safety testing organization)

46. Y □ N □ At least one working UL* approved smoke detector is installed in in <u>EACH</u> <u>BEDROOM</u>

- Every bedroom in the home regardless of occupant
- A bed, futon, or other furniture used for sleeping designates the room as a bedroom *UL Underwriters Laboratories (A nonprofit testing facility)



47. $Y \square N \square$ A written emergency evacuation plan is available in the setting

(Must have one copy in the setting that is on a State Emergency Evacuation Plan form)

- Identify two routes of evacuation from each bedroom on every floor. At least one of the exit routes from each bedroom has no barriers and leads directly to the outside of the home. <u>A</u> direct exit is one with no barriers between the bed and the window or door. Barriers may include interior doors and/or locking mechanisms added to windows requiring a tool, device, or key to remove.
- The direct exit leading to the outside of the home from a bedroom used for a child in care under the age of seven shall not lead into an area that serves as a pool enclosure. *(See #65 regarding fence/barrier requirements)*
- Multiple exits are identified from the home.
- All windows identified as emergency exits are large enough for an adult to move through
- Identify the location of fire extinguishers and fire evacuation equipment, including rope or chain ladders and emergency lighting if applicable.
- Designate a safe central meeting place close to the home, known to the child, at a safe distance from potential danger (cannot be inside the home or a fire hydrant)
- No emergency exits include exiting through the garage door
- Posted in a prominent place in the home

48. Y \square N \square Emergency phone numbers are posted in a prominent place in the home:

(Emergency numbers must be posted on the State Emergency Evacuation Plan form)

- Emergency Police and Fire 911
- Poison control 1-800-222-1222
- Non-emergency local police department
- Family emergency contact
- Crisis hotline

*prominent means in clear view without any obstructions.

49. Y \square N \square Records available citing review of emergency evacuation plan reviewed within 72 hours of placement

• OLR Standardized form "Emergency Evacuation Plan Review Log" will be verified at each inspection, including initial inspections. Must be completed for children of all ages, 0-17.

In an emergency call 911	Poise					
Police non-emergency	Crisis I	ine				
Family Emergency contact						
			Arizona Department of Child S	Emergency	y Evacuation Plan Review	Log
		Date of Placement	Date of Review	Child Name	Comments	72 Hour Belocation
2						
Arizona Department of Child Safety						
_						
		* Review e to another	mergency evacuation plar home, and at least once e	with each child within 72 hours of placeme ach year following the child's placement in	ent in the home, within 72 hours of the foster pa a foster home (R21-8-112, R21-6-328.C)	rent's relocation

50. $Y \square N \square$ Exits routes from the home are clear of obstruction

- Furniture placed in front of windows or doors that prevent functionality of the window should be cleared.
- Items stored outside of the window identified as an exit should be cleared to allow for safe egress



51. Y □ N □ Locks on exterior doors are equipped with an approved quick release mechanism or meet the exception as described below...

- Includes Front Door, Screen Doors, Security Doors, and Bars on Windows
- A quick release mechanism is a lock that can be opened from the inside of the home without special knowledge (such as a combination) or equipment (such as a key or tool).

An exception may be granted if the following criteria are met

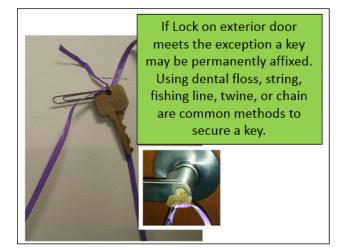
- There is breakable glass within 40 inches of the interior locking mechanism (breakable mesh screen would be in lieu of breakable glass on security door is installations for locks installed on the security door only) AND
- There is another exit with a quick release mechanism on the same level of the premises



If the above criteria has been met then the key for the deadbolt is <u>permanently</u> maintained in a location that is...

- Within 6' of the locking mechanism
- Accessible to all household members
- Reviewed with the persons residing in or receiving care in the home
- Identified on the emergency evacuation plan

*permanently maintained means the key is attached to a string or chain, attached securely to a nail or hook, with the string/chain long enough to reach the lock. The key must not be able to be carried away from the permanent location.



52. $Y \square N \square$ The address for the home is posted as visible from the street

• If not posted and visible all local emergency response teams are notified in writing of the location of the home with a copy of the notification visually verified by the inspector. (applicable in rural locations)



53. Y 🗆 N 🗆 N/A 🗆

Working fireplace or woodstove is protected by an appropriate fire screen sufficient to shield the room from open flames and flying embers

• Working is defined as the fireplace/stove has the ability to function, whether the applicant/licensee utilizes the appliance is irrelevant. Does not apply to outdoor fire pits, outdoor fireplaces, or a Chimenea.



Areas Inspected & Standards

Areas that apply ONLY if items listed in this section (#54-70) are present on the premises

Weapons and Firearms (R21-8-106)	
Animals (R21-8-107)	
Fire Safety and Evacuation Plan Requirements (R21-8-112)	
Pool Safety (R21-8-113)	

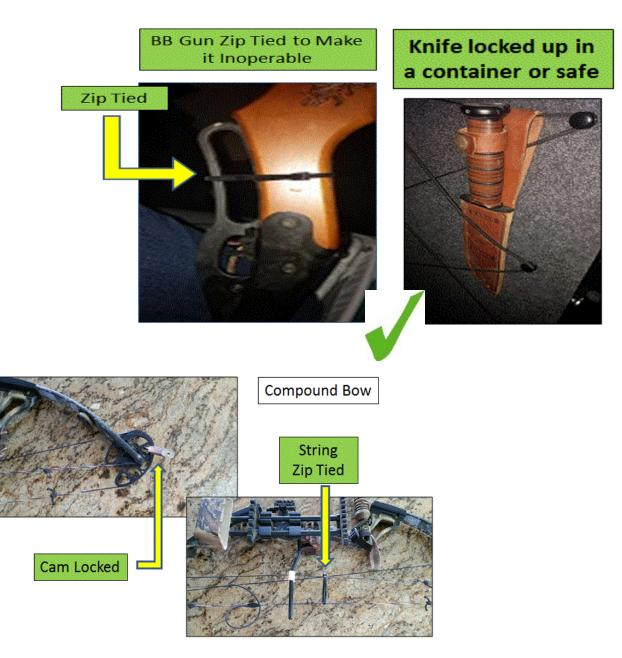
Weapons and Firearms (R21-8-106)

54. Y \Box N \Box N/A \Box The following weapons are <u>INOPERABLE</u> (per Merriam-Webster "not capable of being used") AND in a <u>LOCKED AREA</u>*

inaccessible to children and safeguarded to prevent unsafe or improper use:

- Air guns trigger lock, cable lock, zip tie pump action
- Bows and cross-bows Remove string, lock Cam, or lock string to prevent draw
- Stun guns Remove projectile
- Hunting slingshots remove sling
- Hunting knives Locked in a safe or alternate storage container
- Any other projectile weapon

*A locked area does not include a room used for alternate purposes (ex: laundry room, garage, bedroom, clothing closet, pantry, bathroom, etc.)



55. Y 🗆 N 🗆 N/A 🗆 Firearms must meet <u>ALL THREE COMPONENTS BELOW</u>:

- Unloaded
- Trigger locked
 - Trigger locks are secure and properly installed on each firearm on the premises. Firearms rendered inoperable will not be accepted in lieu of a trigger lock.
- Kept in a tamper-proof, locked storage container made of unbreakable material.
 - Display cases of any type will not be accepted
 - A vehicle, including the trunk, is not an approved "container" to lock firearms.

* Operable and inoperable firearms are required to comply with all rules related to firearms, dismantling a firearm is not accepted

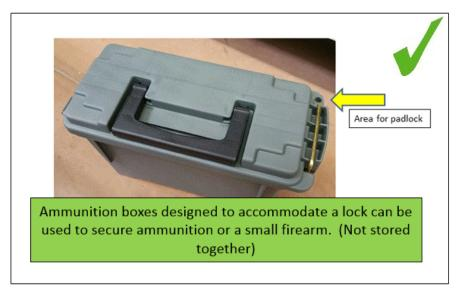


Unacceptable firearm storage container (soft sided/able to be cut open with easily accessible household items to access firearm)



56. Y 🗆 N 🗆 N/A 🗆 Ammunition is maintained in a locked storage separate from firearms


- Locked storage for ammunition requires a separate key/tool than the locked storage container for the firearms.
- Ammunition includes: bullets, arrows, BB's, pellets, etc.



	Animals (R21-8-107)
57. Y 🗆 N 🗆 N/A 🗆	No animals on premises pose a threat due to behavior/venom/disease
•	Behavior is not threatening or aggressive
•	No venomous or diseased animals on the premises

58. Y □ N □ N/A □ All dogs over 6 months of age have current rabies vaccine and verification is at the setting

- Dog owners are required by Arizona Revised Statute to have their dogs vaccinated against rabies
- Self-administered rabies vaccinations are not accepted
- All dogs on the premises must have verification at the setting regardless of length of stay
- Must show vaccination record for ALL dogs at the time of the inspection.



Fire Safety and Evacuation Plan Requirements (R21-8-112)

59. Y □ N □ N/A □ Records available of emergency exit drills if the premises is <u>authorized to provide care to 5 or more children</u> in home citing a drill at least every 3 months

(Drills must be completed on the State *Emergency Evacuation Plan Drill Log*)

Total Evacuation Time	Exit Used	Problems Noted	Follow up Needed (Measures taken to ensure understanding of drills purpose and individual responsibilities during the drill)
5 Minutes	Back Door	Kids were not taking it serious	Spoke with the household after to discuss how critical it is to exit the home quickly and safely. The children are responsibl for stopping what they are doing and head to the closest exit to meet at the designated meeting place.
			5 Minutes Back Door Kids were not taking

Pool Safety (R21-8-113)

BELOW ARE BASIC REQUIREMENTS AS DEFINED IN RULE. PLEASE REVIEW <u>THE LIFE SAFETY POOL GUIDE</u> FOR DETAILS ON POOL ENCLOSURE REQUIREMENTS FOR HOMES LICENSED TO PROVIDE CARE TO CHILDREN UNDER THE AGE OF SEVEN ALL CHILD WELFARE LICENSED FACILITIES.

"**Pool**" means any natural or man-made body of water located at a foster home or on its premises that:

- a. Could be used for swimming, recreational, therapeutic, or decorative purposes;
- b. Is greater than 18 inches in depth; and
- c. Includes swimming pools, spas, hot tubs, fountains, and fishponds.

60. Y □ N □ N/A □	Pool complies with ARS §36-1681
61. Y 🗆 N 🗆 N/A 🗆	Pools are not stagnant, and are clear enough to see the bottom
62. Y 🗆 N 🗆 N/A 🗆	If deeper than 6' has a shepherd's crook attached to a pole AND a
	ring buoy attached to a rope measuring at least 1/2 the distance across
	the pool plus 10'
63. Y 🗆 N 🗆 N/A 🗆	Has a working pump & filtration system if not emptied after each use
64. Y 🗆 N 🗆 N/A 🗆	Fence/barrier meets the following:
	(For homes that provide care to a child under the age of seven)
•	Exterior is at least 5' high (measured around entire perimeter of fence)
•	Exterior free of footholds/handholds (measured within 3' on the exterior
	side of the enclosure)
•	If chain-link/lattice/mesh, openings are less than 13/4" (measured
	horizontally)
•	Openings measure less than 4" (bottom, between slats and all connections)
•	Horizontal components are at least 45" apart
•	Connection between the panels cannot be separated without a tool or key
•	Fence is secured to the ground or has sufficient tension to prevent being
	lifted more than 4" from the ground at all points
•	Gates are self-closing and self-latching and the mechanism is functional
	and opens away from the pool (all gates must be in full compliance
	including side yard gates and RV gates. If a gate cannot be made to be
	self-closing, self-latching, and open away from the pool, it must be
	secured to not open.)
•	Latch is at least 54" above the ground and is locked with a key or
	combination lock
65. Y 🗆 N 🗆 N/A 🗆	If the home/building constitutes any part of the barrier
•	The enclosure does not interfere with safe egress from the home
•	A door from the home does not open within the pool enclosure or is
	permanently locked or barricaded with no key accessible to a child in care
	unless it is

- An exterior door in a bedroom that is not occupied by an individual receiving care under the age of seven and must comply with:
 - ✓ Locked at all times with a latch or lock located a minimum of 54" above the floor.
 - ✓ Must be self-closing and self-latching
 - ✓ Doors that are hinged must swing outward from the pool area.
 - ✓ Must meet all rules in regards to doors for egress in fire evacuation rule including the availability of a quick release mechanism for the exit window or door (R21-8-112).
- If a window in a bedroom **designated** for use by a child in care **under the age of seven** opens into the pool enclosure, it must be secured to open no more than 4". There must be an alternate means of egress that leads directly to the outside and not within the pool enclosure to ensure Fire Safety rules are maintained.
- A window in a bedroom **not designated** for use by a child in **care under the age of seven** that opens into the pool enclosure, must be secured with a latching device located not less than 54" above the finished floor. (furniture within 36" of the latching device may be considered a foothold)
- Other windows opening into the pool enclosure are permanently secured to open no more than 4"
- No animal or doggie doors shall open directly into the pool enclosure

66. Y \square N \square N/A \square

- Hot Tubs and spas must have safety covers that are locked when not in use (For homes that provide care to a child under the age of seven)
- A hot tub or spa is required to be fenced for homes providing care to a child under the age of seven. A locking cover is not accepted in lieu of a fence. Fencing is a requirement in addition to a locked cover.
- Hot tubs and spas that are drained (fenced or unfenced)
 - Is disconnected from power at all times (disconnection must be verified by inspector. A breaker switched to OFF is not accepted as disconnected from power)
 - Is disconnected from water source at all times
 - Has cover that is locked at all times

67. $Y \square N \square N/A \square$ If pool is drained:

- Licensure for children under the age of seven: Complies with fence/barrier rules detailed above
- Licensure restricted to children seven years of age or more: Is "safeguarded"

Areas Inspected & Standards

Areas that apply to <u>ALL</u> Child Welfare Group Homes / Facilities AND Group Foster Homes

(#68-70)

"Group foster home" means a class of foster home in which the licensed foster parent is certified to provide care to more than five but not more than 10 foster children at a time. "Group foster home" is further defined under A.R.S. § 8-501.

Weapons and Firearms (R21-8-106)									
68. Y 🗆 N 🗆 N/A 🗆	Weapons are not permitted in a Child Welfare Agency residential								
	group care facility or group foster home.								
	Storage of Medication (R21-8-108)								
69. Y □ N □ N/A □	A Child Welfare Agency provider shall use a Double-lock system for								
	all medications on the premises								
•	Locks must not include a locked door for a room that serves an alternate								
purpose (laundry room, garage, office, daily use closets, staff or child									
	bathrooms, kitchens, staff or child bedrooms, etc.)								
First Aid Supplies in Addition to R21-8-105									
70. Y 🗆 N 🗆 N/A 🗆	The following are required as listed in R6-5-7452:								
•	Roller gauze								
•	Triangular bandage to be used for a sling								
•	Disposable latex gloves								
•	A pair of scissors								
•	A pair of tweezers								
•	A CPR mouth guard or shield								
]	Emergency Phone Numbers in Addition to R21-8-112								
71. Y 🗆 N 🗆 N/A 🗆	Phone numbers for the following are required as listed in								
	R6-5-7465:								
•	Address and phone number of the facility								
•	Department of Child Safety Child Abuse Hotline								
•	Non-emergency fire department								
•	Physician								

Definitions

As Prescribed in R21-6-101, R21-8-101, & R6-5-7401

"Animal or doggie door" means a small portal in a wall, window, or human door to allow pets to enter and exit a house on their own without a person to open the door.

"Child welfare agency" or "agency" (*R6-5-7401*)

a. Means:

i. Any agency or institution maintained by a person, firm, corporation, association, or organization to receive children for care and maintenance or for 24-hour social, emotional, or educational supervised care or who have been adjudicated as a delinquent or dependent child.

ii. Any institution that provides care for unmarried mothers and their children.iii. Any agency maintained by the state, or a political subdivision thereof, person, firm, corporation, association, or organization to place children or unmarried mothers in a foster home.

b. Does not include state operated institutions or facilities, detention facilities for children established by law, health care institutions that are licensed by the department of health services pursuant to Title 36, Chapter 4 or private agencies that exclusively provide children with social enrichment or recreational opportunities and that do not use restrictive behavior management techniques. A.R.S. § 8-501(A) (1).

"Developmentally appropriate" means:

a. The activities or items that are generally accepted as suitable for children of the same chronological age or level of maturity or that are determined to be developmentally appropriate for a child, based on the development of cognitive, emotional, physical and behavioral capacities that are typical for an age or age group; and
b. In the case of a specific child, activities or items that are suitable for the child based on the developmental stages attained by the child with respect to the cognitive, emotional, physical, and behavioral capacities of the child

"**Firearm**" means any loaded or unloaded handgun, pistol, revolver, rifle, shotgun, or other weapon that will expel, is deigned to expel, or may be readily converted to expel a projectile by the action of an explosive.

"Foster home" means a residence where a foster parent lives and includes a detached home, all structures, and the entire premises belonging to the home, including apartments, guest homes, garages, sheds, and motorhomes. "Foster home" is further defined under A.R.S. § 8-501.

"Group foster home" means a class of foster home in which the licensed foster parent is certified to provide care to more than five but not more than 10 foster children at a time. "Group foster home" is further defined under A.R.S. § 8-501.

"Hazard" means a condition or situation that may cause or result in physical injury or illness to a child.

"**Home**" means the residence where a foster parent lives. "Home" may be used interchangeably with "foster home."

"Life Safety Inspection" means an examination of a family foster home by OLR to verify compliance with standards intended to safeguard a foster child from fire and other hazardous conditions.

"Lock" means a device operated by a key, combination, magnet, keycard, or other tool to safeguard medications, swimming pools, weapons, and highly toxic substances.

"Medication" means both prescription and over-the-counter remedies.

"Office of Licensing and Regulation" or **"OLR"**, means the administration within DCS that is responsible for reviewing and evaluating applications for licensure; supervising and monitoring licensees; and completing all official licensing actions, including issuing, denying, amending, suspending, and revoking a license.

"**Pool**" means any natural or man-made body of water located at a foster home or on its premises that:

- a. Could be used for swimming, recreational, therapeutic, or decorative purposes;
- b. Is greater than 18 inches in depth; and
- c. Includes swimming pools, spas, hot tubs, fountains, and fishponds.

"**Pool enclosure**" means a fence or barrier surrounding a pool and meets the requirements of R21-8-113.

"Premises" means:

a. The home; and

b. The property surrounding the home that is owned, leased, or controlled by the applicant or licensee.

"**Provider**" means a licensed foster parent or Child Welfare Agency residential group care facility, and applicants for these licenses.

"**Safeguard**" means to take reasonable measures to eliminate the risk of harm to a foster child. Where a specific method is not otherwise prescribed in this Chapter, safeguarding may include:

a. Locking up a particular substance or item;

b. Putting a substance or item out of reach of a foster child;

c. Erecting a barrier that prevents a foster child from reaching a particular place, item, or substance;

d. Using protective safety devices; or

e. Providing supervision.

"Skirting" means the barrier around the base of a mobile home that is intended to protect utility connections from damage or unauthorized contact.

"**Slip-resistant surface**" means flooring that provides friction to help prevent falls when the surface is wet. A slip resistant surface may be achieved by rippling or corrugating the surface, applying textured strips, installing a secured carpet, using rubber mats, and other similar measures.

In an emergency call 911		Poi	son Co	ntrol	Poison Control 1-800-222-1222	22-122	~1
Police non-emergency		Crisi	Crisis Line				
Family Emergency contact							

<section-header><section-header><section-header><text><text><list-item><list-item><list-item><list-item></list-item></list-item></list-item></list-item></text></text></section-header></section-header></section-header>



* Review emergency evacuation plan with each child within 72 hours of placement in the home, within 72 hours of the foster parent's relocation to another home, and at least once each year following the child's placement in a foster home (R21-8-112, R21-6-328.C)

*Child Welfare Agencies must complete a drill at least once a month

ths	
mor	
to provide care for five or more children must be complete an emergency drill at least every three mo	
ry tl	
t eve	
leas	
ll at	
v dri	44
jenc,	1000
nerg	000
ın er	4 0 0
ete (1000
/dm	ill at
oe co	a de
ust k	loto
m na	2000
ildre	0 4 0 T
re ch	1000
mo	o jo o jo
io ai	100
or fi	Have
are f	111/0
de ci	*Child Wolfers Accorde must complete a drill at locat once a month
rovi	*
to p	
nsea	
s lice	
sames	
er h	
Fost	
*	


Date and Time	Total Evacuation	Exit Used	Problems Noted	Follow Up Needed
of Drill	Time			(Measures taken to ensure understanding of drill
				purpose and individual responsibilities during the drill)
06/01/2016	5 minutes	Back Door	Kids were not taking	Spoke with the household after the drill to discuss how critical
11:30 AM			it seriously	it is to exit the home quickly and safely. The children are
				responsione for scopping what they are doing and neud to the closest exit to meet at the designated meeting place.

Emergency Evacuation Drill Log

Home Evaluation

Things to Do:

Shopping List:



Questions I have prior to my inspection:

LSI Quick Reference Sheets Numbers correspond to items in *Preparation Guide*. See *Preparation Guide* for details.

	Applies to entire home					
 Interior is clean, sanitary and disinfected to prevent/minimize/control illness (#1) Home/premises is clean to the degree that the condition does not constitute a hazard (#2) Home/premises is in good repair and free from damage that poses a hazard (#3) Garbage is removed from the premises at least once a week (#6) Premises and play areas are free from insect and/rodent infestation (#7) Access to grooming supplies is not restricted (#12) Sewage disposal is functioning (#36) Premises is free from obvious fire hazards (#39) Heating equipment is equipped with appropriate safeguards and maintained by manufacturer (#40) Flammables and combustibles are more than 3' from water heaters, fireplaces and woodstoves (#41) One <i>Emergency Evacuation Plan</i> (#47 & 48) 	Applies to entire homeOne Emergency Evacuation Plan Review Log (#49)Mid-sized appliances are plugged into grounded outlets or into a power/strip surge protector (#32)Locks on exterior doors are equipped with a quick release mechanism (#51)Major appliances are plugged directly into grounded outlets (#31)The address for the home is visible from the street (#52)Major appliances are plugged directly into grounded outlets (#31)Exit routes from home are free from obstruction (#50)Handrails grab bars are securely attached an stationary (#14)Exit routes from home are free to 5 or more children (#59)Skirting is intact around the base of a mobi home (#15)All appliances are safe and in working order (#21)Portable space heater meet all safety requirements (#27)At least one operational telephone available (#25)A carbon monoxide alarm is located on eac level of the home that has an appliance or heating device using a combustible (#28)Electrical panels and outlets are in good repair (#29)A working fire extinguisher on each level (#44)Electrical cords are not used on permanent basis (#30)A working fireplace or woodstove is protected (#33)Electrical outlets are not overloaded (#34)Working fireplace or woodstove is protected by an appropriate fire screen (#53)					
& 48) All highly toxic substances are in locked storage (#9)	Medications, toxic substances and cleaning supplies Image: Medication is maintained in securely locked storage (#17) Image: Medication which must be readily accessible is safeguarded (#20)					
Child's access to alcohol, hazardous materials, cleaning supplies, poisons is prevented (#10, #11)	Medication that may be accessed by a foster child per case plan is safeguarded/locked (#19) □ Refrigerated meds are locked in own space (#18) First Aid Supplies (#16)					
□ Adhesive bandages	□ Non-latex gloves □ Antiseptic wipes					
 Adhesive tape Antibiotic ointment Anti-itch ointment 	 □ Cold compress □ Absorbent compress dressing □ Elastic roller bandage □ Sterile gauze pads 					
Kitchen						
 Refrigerator temperature at or under 41 degrees Fahrenheit (#21) Refrigerated meds are locked in own space (#18) 	□ All appliances are safe and in working □ Fire extinguisher rated 2A:10BC (#42) order (#21)					
Living Room, Family Room, Movie Room, Game Room, Dens, Offices (rooms frequently utilized on a daily basis)						
□ Smoke detector (#45)	□ Electrical lighting sufficient to perform activities (#22) □ Adequate heating and cooling available in living areas (#24)					
Bedrooms						
\Box Smoke detector (#46)	□ Two routes of evacuation from each bedroom (#47) □ Electrical lighting sufficient to perform activities (#22)					
□ No portable space heaters (#27)	□ At least one window or door leads directly to the outside of the home (#47) □ Adequate heating / cooling / ventilation available (#24)					

LSI Quick Reference Sheets

Numbers correspond to items in <i>Preparation Guide</i> . See <i>Preparation Guide</i> for details.						
	Bathrooms					
□ Tubs and showers have a slip resistant surface (#13)	□ Sewage disposal is functioning (#36)	One working toilet, wash basin, and shower or tub is available for every 7 persons (#37)				
	Laundry Room/Area					
□ Clothes dryers are safely vented with non-flammable vent hose (#26)	 Entire laundry room is not used as locked storage for medications or highly toxic substances (#9) 					
Garage						
□ Heating equipment is equipped with appropriate safeguards as maintained by manufacturer (#40)	□ Flammables and combustibles are more than 3' from water heaters, fireplaces and woodstoves (#41)	 Premises is free from obvious fire hazards (#39) All highly toxic substances are in locked storage (#9) 				
Animals/Pets						
□ No animals on the premises pose a threat due to behavior/venom/disease (#57)	□ All dogs over age of 6 months have current rabies vaccination and it is available at the setting (#58)					
Weapons						
□ Weapons are inoperable and locked (#54)	□ Firearms are unloaded, trigger locked, kept in tamper proof storage made of wood, hard plastic or metal (#55)	 Ammunition is maintained in a locked storage separate from firearms/weapons (#56) 				
	Backyard/Front Yard					
 Play areas and equipment are in good repair, trampoline mats and pads are free of tears (#4) Garbage is removed at least once a week (#6) 	 No insect or rodent infestation (#7) Swing sets are securely anchored to the ground (#5) 	Excessive weeds or brush are trimmed or removed (#8)				
	Water					
☐ A continuous safe source of drinking water is available (#35)	 □ Water testing has been completed if home uses a non-municipal water source (arsenic, lead, copper, total coliform bacteria, nitrates) (#38) 					
	Pool (see Pool Guide)					
 Complies with ARS 36-1681 (#60) Pools are not stagnant and clear enough to see the bottom (#61) A shepherd's crook and ring buoy with rope attached if deeper than 6ft (#62) Has a working pump and filtration system if not emptied after each use (#63) 	 Fence/barrier if seeking licensure for children under the age of 7 (#64) Hot tubs and spas have locked safety covers (under the age of 7) (#66) Drained pool meets pool enclosure rules if licensed under the age of 7 (#67) Drained pool meets pool is safeguarded if NOT licensed for under the age of 7 (#67) 	Pool enclosure does not prevent safe egress from the home, a door in common use room does not open into the enclosure or is barricade or permanently locked, no bedroom window used by a child in care under the age of 7 opens into the pool enclosure, other windows are permanently secured to open no more than 4" (#65)				
	Child Welfare Agency					
 Weapons are not permitted in a Child Welfare Agency, residential group care facility or group foster home (#68) A child welfare agency shall use a double lock system for all medications on the premises (#69) 	☐ Additional first aid supplies: roller gauze, triangular bandage to be used for sling, disposable latex gloves, a pair of scissors, a pair of tweezers, a CPR mouth guard or shield (#70)	 Additional phone numbers required: address and phone number of the facility, DCS Hotline, non-emergency fire department, physician (#71) 				

Equal Opportunity Employer/Program. The Department of Child Safety (DCS) prohibits discrimination in admissions, programs, services, activities, or employment based on race, color, religion, sex, national origin, age, disability, genetics, or retaliation or any other status protected by federal law, state law, or regulation. Reasonable accommodations to allow a person with a disability to take part in a program, service, or activity are available upon request. To request this document in alternative format or for further information about this policy contact your local office. TTY/TDD Services: 7-1-1. Free language assistance for DCS services is available upon request. Ayuda gratuita con traducciones relacionadas con los servicios del DCS esta disponible a solicitud del cliente.